Packed Angle Valves

Packed line valves are designed for a multitude of uses in refrigeration systems. When installed properly, these handy, forged brass packed angle valves provide easy accessibility and serviceability for the refrigeration system. All packed angle valves are provided with a brass seal cap.

The 617A Series charging and purging valves are designed to be installed on the branch or run of a solder-type tee. The valve can be readily positioned for easy access. These valves are

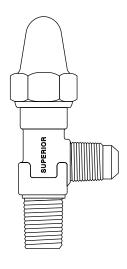
shipped loosely assembled for easy removal of parts prior to soldering. Reassemble after installation with a standard %" square wrench.

Specialty packed angle valves are designed specifically for the refrigeration rack industry. The 600AX7-JB is designed for use with the transducer and offers connections to monitor and verify transducer readings and pressures. The 600B-6U6 Oil Leveler Valve offers a %" SAE flare swivel for mounting on the oil leveler and a %" SAE side outlet for oil

line connection. The 600B-4U4 SORIT or EPR Pilot Isolation Valve uses the same type of connections, in 1/4" SAE, as the 600B-6U6. The valve is designed for an inlet connection to the EPR or SORIT valve and an outlet connection to the pilot line of the suction header.

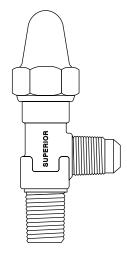
All Superior Packed Angle Valves incorporate a special packing that has been developed for use with all refrigerants.

Packed Angle Valves — 600A Series



Part	IBCA	Size (Inches)		Socket for	Weight	
Number	Number	Bottom Inlet		Side Outlet	OD Tubing	(lbs.)
		NPT	х	SAE		
600A-4B	57094	1/4		1/4	1/4	0.25
600A-4C	57095	3/8		1/4	3/8	0.25
600A-6B	57099	1/4		3/8	1/4	0.25
600A-6C	57100	3/8		3/8	3/8	0.25

Packed Angle Receiver Valves - 605 Series



Part	IBCA	Size (Inches)		Socket for	Weight	
Number	Number	Bottom Inlet	Bottom Inlet Side Outlet		OD Tubing	(lbs.)
		NPT	х	SAE		
605-6D	57112	1/2		3/8	1/2	0.50
605-8B	57113	1/4		1/2	1/4	0.50
605-8C	57114	3/8		1/2	3/8	0.50
605-8D	57115	1/2		1/2	1/2	0.50
606B-10D*	57119	1/2		5/8	1/2	0.50
		NPT	х	FPT		
605-KB	57109	1/4		1/4	1/4	0.50
		NPT	х	ODS		
605-10S	57110	1/2		5/8	5/8	0.50

^{*} Backseating design.



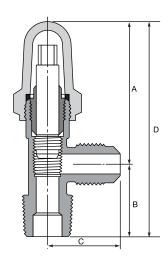


Packed Angle Valves

- Working pressure: 700 PSIG.
- Maximum temperature: 300° F.
- Minimum temperature: -40° F.
- Body construction: forged brass
- Seal cap construction: brass with copper gasket or nylon gasket.
- Steel stem with copper nickel plating
- UL® and cUL Listed

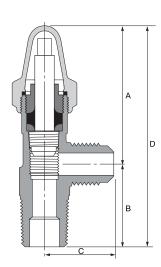
- Schrader core on 600AX7-JB must be removed prior to soldering.
- For use with CO₂, CFC, HFC and HCFC refrigerants listed in CAN/CSA B52 and ANSI/ ASHRAE 15 Section 9.2.
- For gases and liquids not listed, please consult factory.
- Spare Parts List on pp. 36-37.

Packed Angle Valves — 600A Series



	Dimensions (Inches)					
Part Number	Α	В	С	D		
600A-4B	23/32	11/32	11/32	31/8		
600A-4C	23/32	11/32	11/32	31/8		
600A-6B	23/32	11/32	11/32	31/8		
600A-6C	23/32	11/32	11/32	31/8		

Packed Angle Receiver Valves — 605 Series

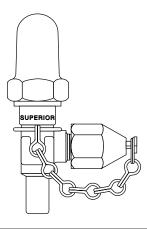


	Dimensions (Inches)					
Part Number	Α	В	С	D		
605-6D	21/2	115/32	1 5⁄16	3 ²¹ / ₃₂		
605-8B	21/2	115/32	15/16	331/32		
605-8C	21/2	115/32	15/16	331/32		
605-8D	21/2	115/32	15/16	331/32		
605-10S	21/2	115/32	1 5⁄16	331/32		
605-KB	2½	115/32	11/4	331/32		
606B-10D*	25/8	13/4	17/16	43/8		

^{*}Backseating design.

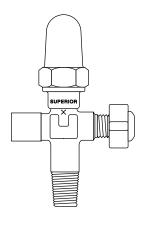


Packed Angle Charging and Purging Valves — 617A Series



		Size	Size (Inches)				
Part Number	IBCA Number	Bottom Inlet Side Outlet		(lbs.)			
		ODS	x	SAE			
617A-4S4	57163	1/4		1/4	0.25		
617A-6S4	57164	3/8		1/4	0.25		
617A-6S6	57165	3/8		3/8	0.25		
617A-8S4	57166	1/2		1/4	0.375		
617A-8S6	57167	1/2		3/8	0.375		
617A-10S4	57161	5/8		1/4	0.375		
617A-10S6	57162	5/8		3/8	0.375		

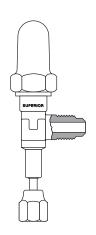
Transducer Valve



	IBCA	Size (Inches)					Weight
Part Number	Number	Inlet	Inlet Outlet* Outl			Outlet [†]	(lbs.)
		NPT/ODS	х	FPT	х	SAE	
600AX7-JB	57107	1/4		1/8		1/4	0.25

 $^{^{\}star}$ $^{1}\!\!/\!\!s"$ FPT female side connection for transducer fitting used to monitor pressure.

Oil Leveler/SORIT or EPR Pilot Isolation Valve



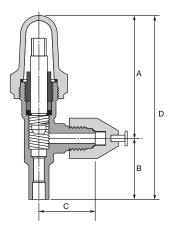
		Size	Size (Inches)				
Part Number	IBCA Number	Bottom Inlet		Side Outlet	(lbs.)		
		fSAE	х	mSAE			
600B-4U4	59252	1/4		1/4	0.375		
600B-6U6	59253	3/8		3/8	0.375		





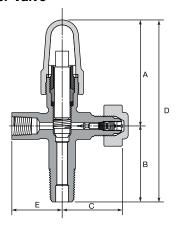
 $^{^{\}dagger\,1\!/4}$ " SAE flare side connection with Schrader core for manual pressure check with gauge to verify transducer readings.

Packed Angle Charging and Purging Valves — 617A Series



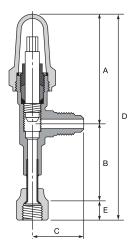
Catalog	Dimensions (Inches)						
Number	Α	В	С	D			
617A-4S4	23/32	11/32	31/32	31/8			
617A-6S4	23/32	11/32	31/32	31/8			
617A-6S6	23/32	11/32	13/32	31/8			
617A-8S4	23/32	11/32	31/32	31/8			
617A-8S6	23/32	11/32	13/32	31/8			
617A-10S4	23/32	11/32	31/32	31/8			
617A-10S6	23/32	11/32	13/32	31/8			

Transducer Valve



_	Dimensions (Inches)					
Part Number	Α	В	С	D	E	
600AX7-JB	23/32	11/2	15/32	319/32	1	

Oil Leveler/SORIT or EPR Pilot Isolation Valve



	Dimensions (Inches)						
Part Number	Α	В	C	D	E		
600B-4U4	23/32	131/32	11/32	4 ¹⁵ / ₃₂	13/32		
600B-6U6	23/32	131/32	11/32	419/32	17/32		



